

Story (including Teacher Notes)	7
Story (with visuals)	8 - 9
Photograph of resources	10
Order the Story Stages Worksheet*	11 - 14
Extension Worksheets*	15 - 16



* The number of spirals in the top left hand corner of the page, increase with the difficulty of the worksheet. This could be more difficult questions or lessened support.



Day in the Life of a Tree Sensory Story

The sun rises, the red light shining down in the forest tells the trees it is time to wake up!

(Look through red acetate. Make stretching noises and movements bringing your arms up)

The trees start their day, breathing in the carbon dioxide, breathing out the oxygen.

(Posing like a tree take deep breaths. Use the symbol sign to show carbon dioxide as you breathe in, then turn it over to show oxygen as you breath out)

To grow big and strong the trees share food, they reach out to each other through their roots

(Pass a taste experience around the group, take one and pass it on, sharing the food. If solid food is not possible use a pipette and juice or sugared water on the lips, or lip balm, for a taste experience)

Warning! The creeping, crawling caterpillar is here, protect yourself!

(Pass the caterpillar from tree to tree - person to person)

Make your leaves smelly so they don't get eaten!

(Waft the smell through the forest)

Now we are safe time to do our daily chores. Absorbing light through our leaves.

*(Stretch out arms and wiggle your fingers towards the light)

Locking in carbon

*(Cross arms over body to show locking in)

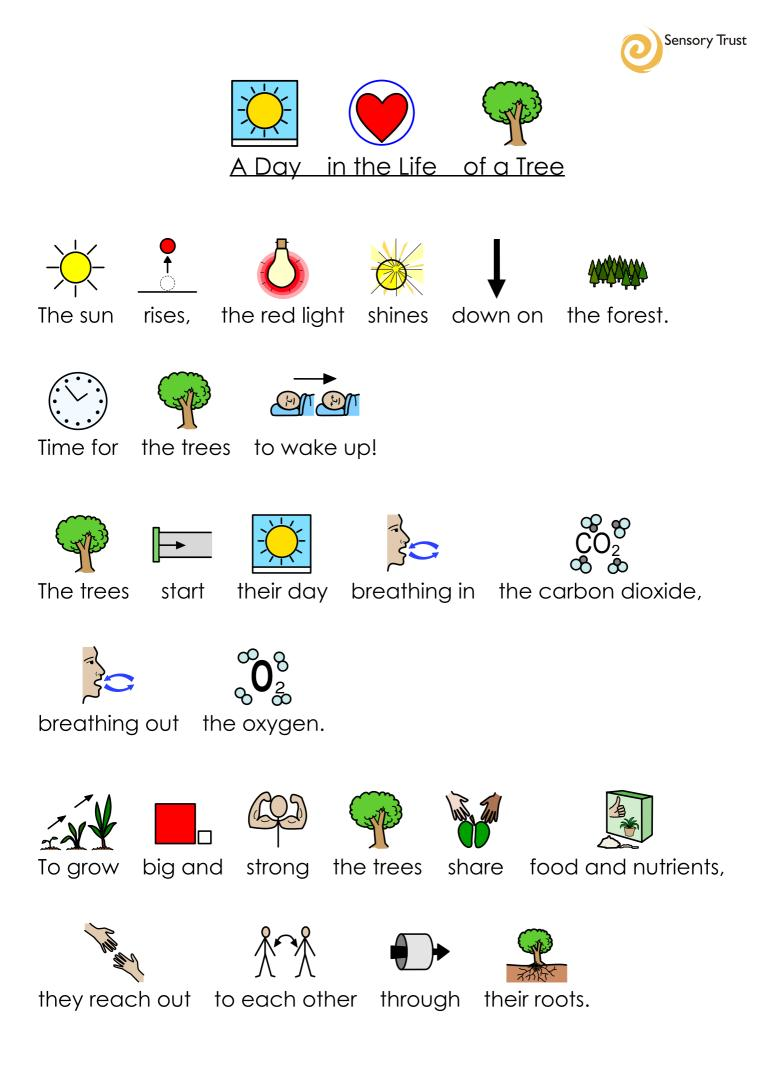
Sucking up water

*(Make a slurping sound, moving arms up through body from bottom to top or suck up water through a straw or use syringe to show sucking up water)

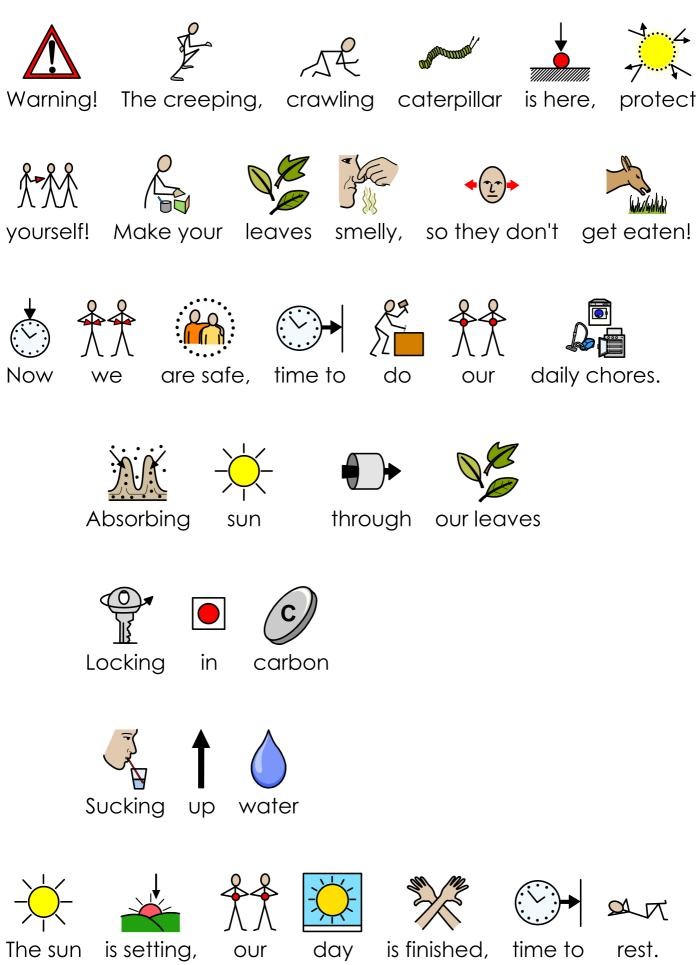
*(Keep going around in these motions as many times as you want, stretch, lock, slurp and repeat)

The sun is setting, our day is done, time to rest.

(Deeper red -two pieces of acetate- to look through, relax and pretend to go to sleep, either by dropping your arms or lying down and closing your eyes)



















to be able to recall the story about the day in the life of a tree, and reorder the key sentences.

1	
2	
3	
4	
5	







to be able to recall the story about the day in the life of a tree, and reorder the key sentences.

6	
7	
8	
9	
10	

